

The Learning by Design Placemat is an important reflective, analytical and dialogical tool, useful in the beginning and as you become more experienced... You will be asked to use LbyD Placemats throughout the course - here's how to make your own. If you print each of the four pages on A3 paper and join them together you will have a placemat big enough to work on with others. If you print the four pages on A4 sized paper your placemat will be much smaller. We prefer to work with a big placement - it seems to promote design-thinking and design-dialogue...

So print each of the following four slides in As size, or as A4 then copy as As...

Print slides 3-6.



the KNOWN EXPERIENCING the NEW		
by being in the student's world Drawing on learner prior knowledge and experience, community background, personal interests, concrete experience, individual motivation, students' own lives, and the everyday and familiar.	by being in new worlds Introducing learners to new experiences – real (excursions, guest speakers) or virtual (texts, images, information). New is from learner's perspective - to make sense it may have familiar elements.	

by NAMING CONCEPTUALISING with THEORY

by connecting the same type of thing

Identifying new concepts/ideas/themes, including abstract, generalising terms, conventions, features, structures, definitions and rules. Naming is the first step toward understanding.

by connecting different types of things

Generalising and synthesising concepts by linking them together, making sense of how they contribute to the whole, generalising cause and effect relationships. What if...?


FUNCTIONALLY ANALYSING CRITICALLY		
by thinking about what something does Examines the function or rationale of knowledge, action, an object or represented meaning. What is it for? What does it do? How does it work? What is its structure, function or connections? What are its causes/effects?	by thinking about who benefits Interrogates human purposes, intentions and interests of knowledge, an action, an object or represented meaning. What are its individual, social, and environmental consequences? Who gains? Who loses?	

APPROPRIATELY APPLYING CREATIVELY		
by doing things the right way Acting upon knowledge in an expected, predictable or typical way based on what has been taught. It involves transformation of the learner and requires that they have opportunities to demonstrate their understanding and learning	by doing things in interesting ways Doing things in interesting ways by taking knowledge and capabilities from one setting and adapting them to a different setting – taking something out of its familiar context and making it work somewhere else	
their understanding and learning.	context and making it work somewhere else.	
	1 1 1 1	

It may have been a while since you last used colored pencils... however we find coloring in to be somewhat therapeutic the colors will help you to remember the knowledge processes. Later the colors will be used when sequencing and analysing your designs.

Trust us you need to color in the headings on the pages of your placemat! You will need green, blue, red and yellow...






A green pencil for experiencing ______the known ______

blue for conceptualizing - by naming with theory

red for analyzing functionally critically

and yellow for applying ______ creatively



the KNOWN

EXPERIENCING

by being in the student's world Drawing on learner prior knowledge and experience, community background, personal interests, concrete experience, individual motivation, students' own lives, and the everyday and familiar.

the NEW by being in new worlds Introducing learners to new experior speakers) or virtual (

by NAMING CONCEPTUALISING with THEORY

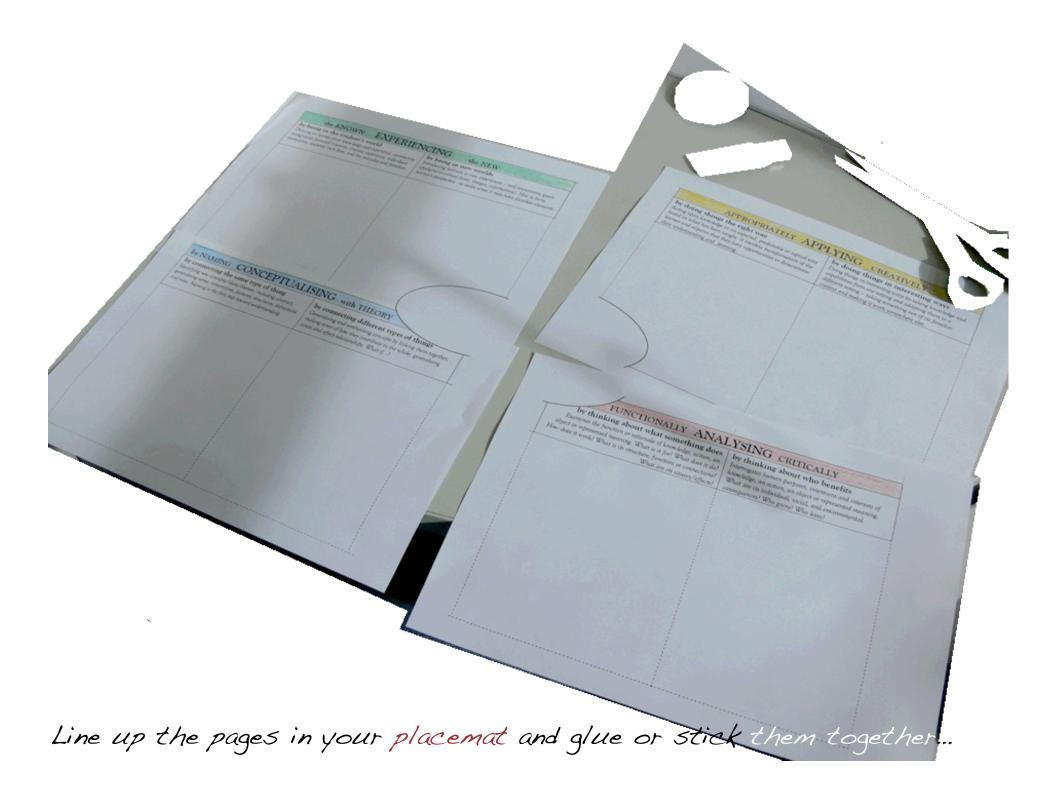
by connecting the same type of thing Identifying new concepts/ideas/themes, including abstract, generalising terms, conventions, features, structures, definitions . I. Mamine is the first step toward understanding.

by connecting different types of things

Generalising and synthesising concepts by linking them together, making sense of how they contribute to the whole, generalising cause and effect relationships. What if ...?

MALLY ANALYS	ING CRITICALLY
	about who benefits
APPROPRIATELY APP by doing things the right way Acting upon knowledge in an expected, predictable or typical way based on what has been taught. It involves transformation of the learner and requires that they have opportunities to demonstrate	LYING C by doing t ¹ Doing thing Capability diff





You now have your own Learning by Design Placemat to use for:

· mapping existing plans; · creating new plans-designs; · analysing and making sense of the designs of others; · designing with colleagues; APPROPRIATELY APPLYING CREATIVE · introducing LbyD to people unfamiliar with the concepts FUNCTIONALLY ANALYSING CRITICALLY by NAMING CONCEPTUALISING with THEORY by connecting different types cting the same type of thing